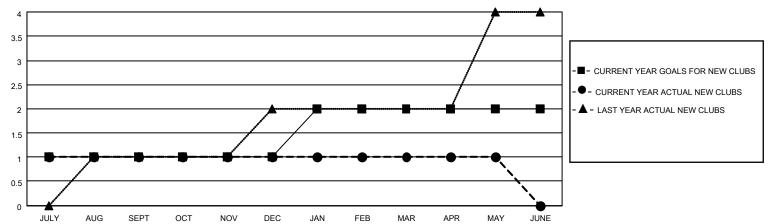
MONTHLY MEMBERSHIP PROGRESS REPORT

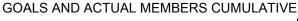
LOCATION PENNSYLVANIA

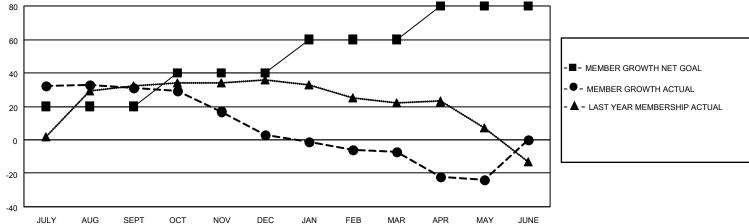
District 14 G

Clubs RESULTS FOR 2021-2022				Members RESULTS FOR 2021-2022			
JULY/AUG/SEPT	1	1	0	JULY/AUG/SEPT	20	67	31
OCT/NOV/DEC	0	0	1	OCT/NOV/DEC	20	45	72
JAN/FEB/MAR	1	0	0	JAN/FEB/MAR	20	28	37
APR/MAY/JUNE	0	0	0	APR/MAY/JUNE	20	9	26

GOALS AND ACTUAL NEW CLUBS CUMULATIVE







DROPPED CLUBS: 1		42 CLUBS OF 60 ADDED 1 OR MORE NEW MEMBERS	GENDER DISTRIBUTION		
		MORE NEW MEMBERS	MALE	1,053 (65.98%)	
			FEMALE	543 (34.02%)	
DROPPED MEMBERS			NON BINARY	0 (0.00%)	
			PREFER NOT TO ANSWER	0 (0.00%)	
DECEASED	36			,	
CLUB CANCELLED	21	CLICK HERE FOR CUMULATIVE	TOTAL FAMILY UNIT MEMBERS 310		
OTHER	109	MEMBERSHIP DATA			
TOTAL	166		FAMILY MEMBERS PAYING HALF DUES 159		

Results as of: 5/31/2022